Type 950XP Explosion-Proof I/P Transducer

Process-reliable and field rugged

The Type-950XP Explosionproof I/P (current to pressure) transducer produces a pneumatic output that is directly proportional to a current input signal. A closed loop pressure feedback control system provides a highly accurate, stable air pressure output for the operation of actuated valves. The unit can mount in any position and is vibration insensitive. Its compact housing and easily accessible ports and adjustments make set-up and installation of the unit simple. An integral volume booster provides high flow capacity, which increases control speed in critical applications.

Features

• Optional Field-Selectable Outputs

Allows you to stock only one unit for all outputs

- Approved for Natural Gas When purchased with option (E)
- RFI/EMI Protected Eliminates susceptibility to electromagnetic intereference
- Compact Size Installs where others won't

• Low Air/Gas Consumption 3.0 scfh at mid range



Type 950XP Reliable performance and value in a compact, e

Now, there is a compact I/P transducer that delivers reliable high performance for the toughest applications in the most hazardous environments: the Type 950XP from ControlAir. The 950XP converts an electrical current signal to a stable, pneumatic output to actuate valves. Its NEMA 4X (IP65) housing is designed for both Intrinsically Safe and Explosion-Proof operation. Advanced circuitry includes electronic feedback control for superior vibration protection and highly accurate output.

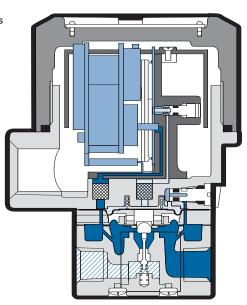
With flow rates up to 12 SCFM (20m3/hr), the 950XP has the muscle to drive large valves and actuators. It is very economical to operate, consuming only .05 SCFM (0.11m3/hr), which is especially important in natural gas applications.

Its small footprint can fit into tight spots. An optional mounting kit lets you mount it directly on a valve, wall, panel, or 2" pipe. Optional field-selectable process output ranges reduce downtime and inventory. And since the 950XP is position insensitive, it provides even more freedom in mounting and connecting to valves and instruments. As a result of this flexibility, installation goes faster. Easy access Zero and Span adjustments make bench or field calibration quick and easy. For operating versatility, you may choose direct, reverse, and split range modes. A piezoelectric bimorph actuator and surfacemounted electronics are conveniently mounted on a removable control manifold that allows easy maintenance. The 950XP can be out-ofthe-box and up-and-running quickly. Whether designing a new control system or upgrading an old one, the Type 950XP is the best unit for the job. It is a great combination of performance and value. Get in touch with ControlAir today and one of our application specialists will be happy to discuss your needs.

Actuator and Control Electronics
Pilot Pressure
Input Pressure
Output Pressure


The Type-950XP utilizes a nozzle to control a pilot pressure to an integral volume booster. The resultant output pressure is measured by a pressure sensor, which in turn provides a feedback signal to the control circuitry.

The feedback circuit compares this signal to the input signal and self corrects as necessary, thus minimizing the effects of vibration, position, temperature and supply pressure. The current signal flows to the piezo actuator causing it to bend toward the nozzle. This restricts the flow of air through the nozzle and creates back pressure in the pilot pressure chamber. This back pressure acts as a signal pressure which in turn controls the pressure at the output.



FUNCTIONAL SPECIFICATIONS

| Inputs | 4-20 mA | | |
|---|---|--|--|
| Outputs | 3-15 psig | 0.20-1.00 BAR | |
| | 3-27 psig | 0.20-1.80 BAR | |
| | 6-30 psig | 0.40-2.00 BAR | |
| Air Consumption | 3.0 scfh (0.11 m3/hr) at mid range | | |
| Supply Pressure 100 psig (7.0 BAR) maximum Note: Supply pressure must be a minimum of 5 psig above maximum output | | | |
| Flow Capacity | 4.5 scfm (7.6 m3/hr) at 25 psig (1.7 BAR) supply 12.0 scfm (20.0 m3/hr) at 100 psig (7.0 BAR) supply | | |
| Temperature Limits | Operating Storage | -40° to +160° F (-40° to +71° C) -40° to +200° F (-40° to +93° C) | |
| Loop Load, I/P Transducer | 10.0 VDC @ 20 mA | | |
| Operating Modes | direct, reverse and split range (Split ranging not possible with field selectable option) | | |



Position-insensitive - can be mounted in any orientation

PERFORMANCE SPECIFICATIONS

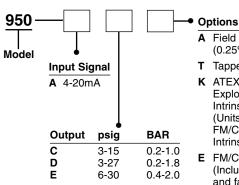
| ±0.10% of span (±0.25 with field-selectable option) | |
|--|--|
| 0.02% of span | |
| No measurable effect | |
| Less than ±1.0% of span under the following conditions: 5-15Hz @ 0.8 inches constant displacement; 15-500Hz @ 10g's | |
| No measurable effect | |
| ±0.045%/°F (0.07%/°C) of span | |
| No damage from reversal of normal supply current (4-20 mA) or from misapplication of up to 60 mA | |
| Less than .5% of span change in output pressure per En 61000-4-3:1998, Amendment 1, Performance Criterion A | |
| - | |

PHYSICAL SPECIFICATIONS

| Port Sizes | Pneumatic | 1/4" NPT |
|------------|--|--|
| | Electric | 1/2" NPT |
| | | m20 - 1.5 (ATEX) |
| Media | Clean, dry, oil-free, air-filtered to 40 micron | |
| _ | Sweet natural gas or methane when purchased with the (E) option. | |
| Mounting | Direct wall, panel, or 2" pipe (optional) | |
| Materials | Housing | Chromate-treated aluminum with epoxy paint. NEMA 4X (IP65) |
| | Elastomers | Buna-N |
| | Trim | Stainless steel; brass; zinc-plated steel |
| Weight | 1.8 lbs (0.82 kg) 2.3 lbs (1.1 kg) with (E) option | |

Type 950XPOrderingInformation

Use this coding system to order



- A Field selectable ouputs (0.25% accuracy)
- T Tapped Exhaust (1/8" NPT)K ATEX
 - Explosion-proof Intrinsically safe (Units come standard as FM/CSA Explosion-proof
- Intrinsically safe) **E** FM/CSA Natural Gas approval (Includes tapped exhaust and factory sealed conduit assembly)

Accessories

Mounting kit for 1.5" or 2" pipe. Kit # 448-542-005

Hazardous Area Classifications

Factory Mutual (FM) & Canadian Standards Approval (CSA)

Explosion Proof

Class I, Division 1 & 2, Groups B, C & D Enclosure Nema 4X (IP 65) Temp. Code T6 Ta = 70° C

Dust Ignition Proof

Class II & III, Division 1, Groups E, F & G Enclosure Nema 4X(IP 65) Temp. Code T6 Ta = 70° C

Intrinsically Safe

Class I, Division 1, Groups C & D Class II, Division 1, Groups E, F, & G Class III, Division 1, Fibers Enclosure Nema 4X(IP 65) Rated 4-20 mA, 30 VDC Max. Temp. Code T4 Ta = 70° C

Non-Incendive

Class I, Division 2, Groups A, B, C & D Enclosure Nema 4X(IP 65) Temp. Code T4 Ta = 70° C

Suitable for

Class II & III, Division 2, Groups F & G Enclosure Nema 4X(IP 65) Temp. Code T6 Ta = 70° C

Entity Parameters

U: (Vmax) = 30 VDC Ci = 0 uF I: (Imax) = 125 mA Li = 0 m H Pi = .7 w

ATEX Approval

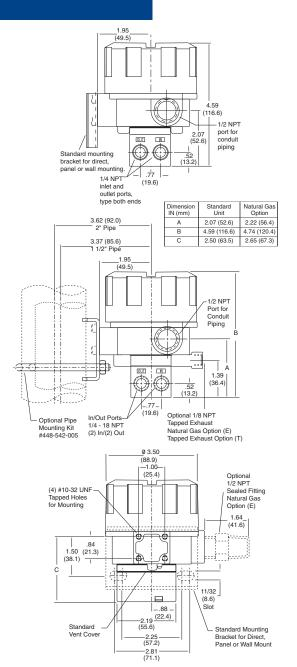
Entity Parameters

Ui (Vmax) = 30 VDC (li (Imax) = 125 mA l

Ci = 0 uF Li = 0 mH Pi = .7 W Max.



Type 950XP Dimensions



Warranty

ControlAir, Inc. products are warranted to be free from defects in materials and workmanship for a period of eighteen months from the date of sale, provided said products are used according to ControlAir, Inc. recommended usages. ControlAir, Inc.'s liability is limited to the repair, purchase price refund, or replacement in kind, at ControlAir, Inc.'s sole option, of any products proved defective. ControlAir, Inc. reserves the right to discontinue manufacture of any products or change products materials, designs or specifications without notice. Note: ControlAir does not assume responsibility for the selection, use, or maintenance of any product. Responsibility for the proper selection, use, and maintenance of any ControlAir product remains solely with the purchaser and end user.

Drawing downloads available at www.controlair.com



8 Columbia Drive / Amherst, NH 03031 USA Website: www.controlair.com Email: sales@controlair.com 603-886-9400 FAX 603-889-1844

